Production Daily Health Report

Thursday March 16th, 2017 (10:00 AM EDT)



Notices QC ————					
Notice	Status	Transferred	QC Passed	QC Pending	Held
DHS1605 -Benefit Decision Notice	Passed	Pending	0	1069	0
DHS3503-Additional Documentation Required	Passed	Pending	0	351	0

Batches -

Executed	Failed		Passed	Held / Not Scheduled*
188	0		188	131
			_	
Batch Name	Status		Im	npact
Benefit Issuance	Passed			
Mass Update	Passed			
Self Service Portal	Passed			
Reports	Passed			
Support Functions	Passed			
Notices	Passed			
EDM	Passed			

Interfaces

Critical Trading Partner	Transfer Status	QC Status	Impact
MMIS	Passed	Passed	
FIS (EBT)	Passed	Passed	
Child Support	Passed	Passed	
SSA	Passed	Passed	
Bank of America	N/A	N/A	
Santander	N/A	N/A	
Welligent	N/A	N/A	
Carriers & NFP	Passed	Passed	
DCYF	Passed	Passed	

^{*}This includes jobs that are monthly that have not hit their execution date as well as jobs that have known issues.

RIBridges Top Issues Impacting Cases

Thursday March 16th, 2017 (10:00 AM EDT)

Current Week		Previous Week
0	P1 Incidents	0
0	P2 incidents	0
985	P3 incidents	971
46	P4 incidents	43

P1 and P2 Issue Summary

Priority Issue Root cause Resolution

System Application Statistics

Below provides the applications that have been submitted into the system from September 12th to March 15th

Start of the Day

1,810
Scanned/Indexed

25,149

Processed*

58,588

Completed**

85,547

Total***



14

Scanned/Indexed

90

Processed

394

Completed

498

Total

End of the Day

1,824

Scanned/Indexed

25,239

Processed

58,982

Completed

86,045

Total

3

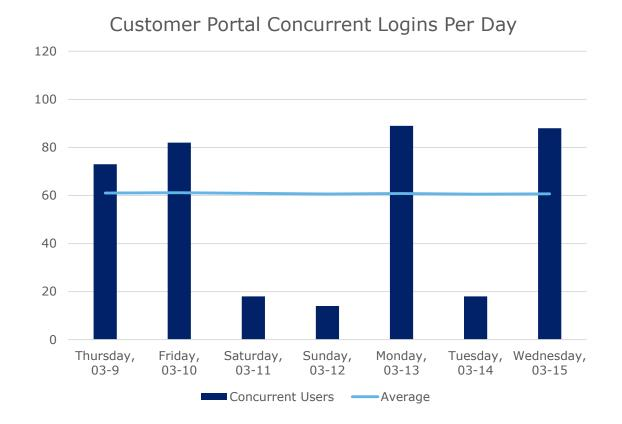
^{*} Processed applications have gone through the application registration process, but eligibility has not been run.

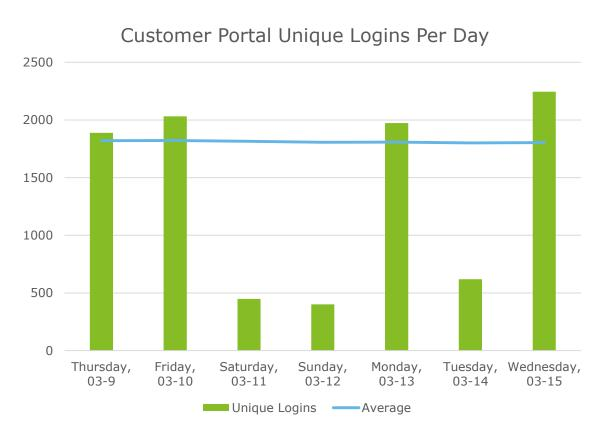
^{**} Completed applications have been processed and have had eligibility run.

^{***} Total is the total number of applications present in the system

RIBridges Technical Metrics – Customer Portal

Thursday March 16th, 2017 (10:00 AM EDT)

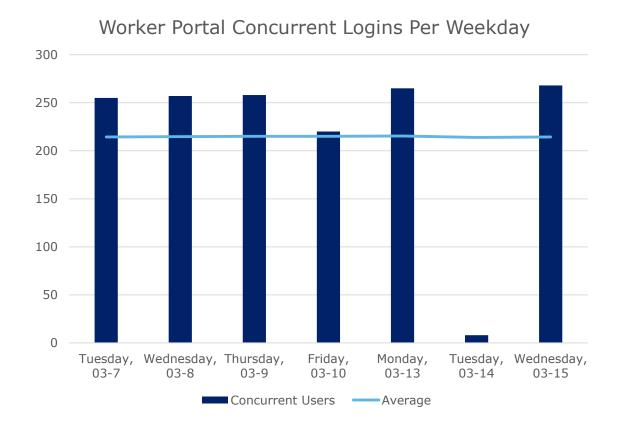




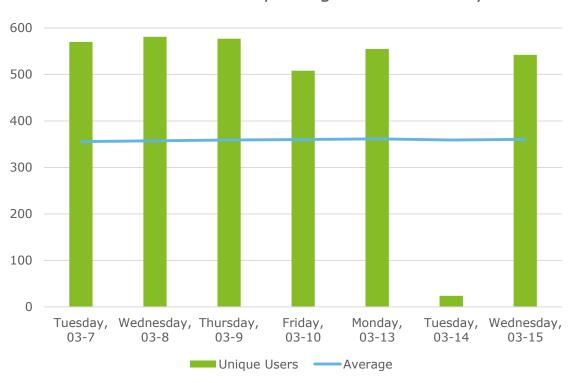
^{*}Concurrent is over five minutes

RIBridges Technical Metrics – Worker Portal

Thursday March 16th, 2017 (10:00 AM EDT)



Worker Portal Unique Logins Per Weekday



^{*} Concurrent is over five minutes

^{**} Exact number of concurrent logins with no exclusions

^{*} Excludes Deloitte and contractor logins prior to 11/30.

^{**} Deloitte and contractor logins included 11/30 and on

RIBridges Technical Metrics – P2 Incident Report

Thursday March 16th, 2017 (10:00 AM EDT)

P2 Cumulative Incidents Open by Day



RIBridges Technical Metrics – Agency Priority 3 Incidents (P3 Blockers)

Thursday March 16th, 2017 (10:00 AM EDT)

Total Priority 3 Blocker Incidents Open by Day

